
### **ALUMINUM CANOPY**



### **CANOPY ANATOMY**



### **COLOR OPTIONS**



MIDNIGHT BLACK SMOKE GRAY BARREL BRONZE

\*CUSTOM COLORS MAY INCREASE POWDERCOAT LEADTIME AND COST\*

### **ROLLED STEEL ROOFING**

### **VE TIP:**

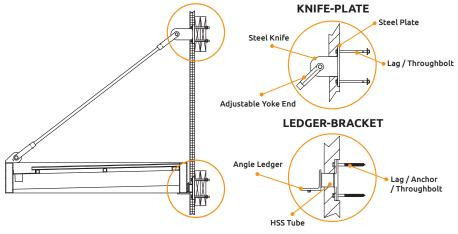
Don't mind if one side the most cost-effective

#### **ROOFING PATERN**



\*ROLLED-RIB ROOFING IS A PAINTED STEEL PRODUCT\*

### WALL ATTACHMENT METHOD

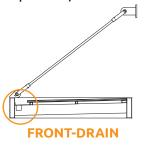


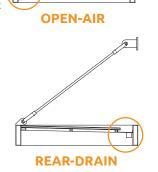
Not picky when it comes 8" Flat-Face

**VE TIP:** 

### **DRAINAGE OPTIONS**

Vestis canopies may shed water off the front via the open-air option or to a front/rear drainage gutter. Water then drains directly from a scupper or into an attached downspout (not provided).



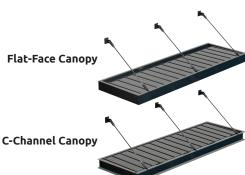


### **FASCIA OPTIONS**

Sizes: 12+"

10"

**FLAT C-CHANNEL** 



# Fast. Simple. Quality.

## **DETAILS & CONNECTIONS**

### **BENEFITS OF ALUMINUM**

Aluminum is light weight and durable, allowing for a product that can be quickly installed without the use of heavy cranes. It's natural corrosion resistance also eliminates the maintenance expenses of rusting steel or rotting wood.

### **ENGINEERING REACTION TABLE**

Approximate Service Reactions				
Example Canopy Size w/ 5 FT Tie-Rod Spacing				
Projection:	6 FT	5 FT	4 FT	3 FT
Top Connection				
V=	537 LB	448 LB	358 LB	269 LE
T=	912 LB	764 LB	617 LB	469 LE
Bottom Connectio				
V=	117 PLF	98 PLF	78 PLF	59 PLF
T=	25 PLF	25 PLF	25 PLF	25 PLF
Estimates based on 30 PSF snow load and 100 MPH wind.				

### **STANDARD SIZES**

All products are custom-made to order, guaranteeing that each item aligns with the specific dimensions and requirements of the project.

VE TIP:
Not locked into your
dimensions? Great! Let
us help design the most
cost-effective Balcony
that fits your needs!





### WATERPROOFING

Bolt-on canopy knife-plates and ledger brackets allow for a watertight membrane, minimizing penetrations that lead to water intrusion.



### SIMPLE INSTALLATION

- 1) Install Mounting Brackets
  - 2) Attach Canopy
    - 3) Adjust Tie-rods

### **LEDGER-BRACKETS**

Installation of Vestis canopies is expedited with the use of our proprietary ledger brackets.







#### **VE TIP:**

installation by doing it yourself? Canopies ship with pre-assembled roofing & step-by-step instructions!